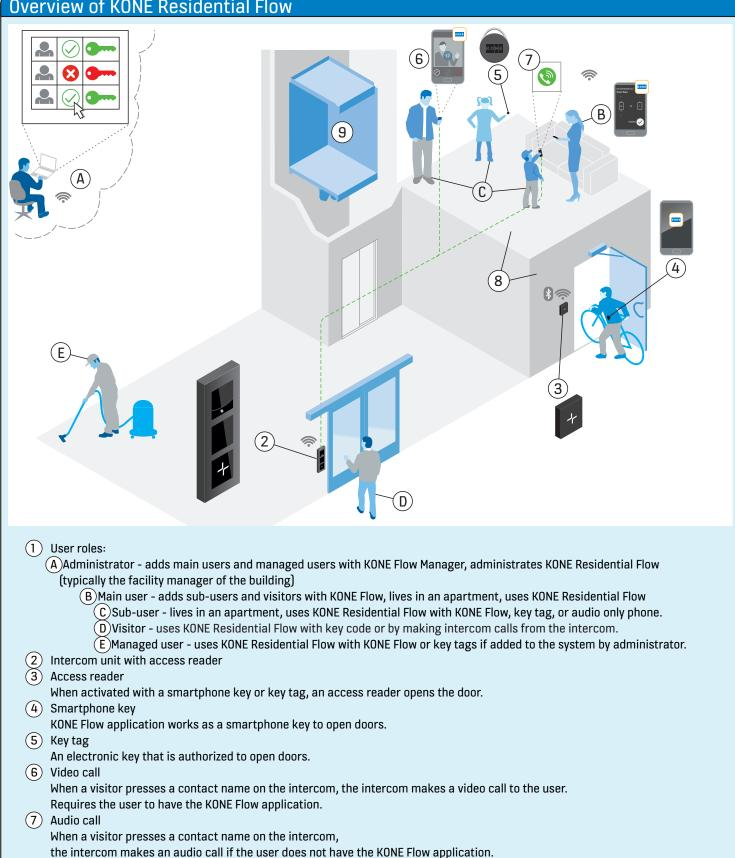
KONE Residential Flow

— User Quick Guide —

Overview of KONE Residential Flow



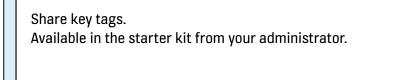


(8) Facility

A facility is an area of a site, for example, an apartment, penthouse, sauna, bike storage,

- or any place that needs access and permission management.
- (9) Automatic elevator call The elevator can pick up users automatically when they open the main door with smartphone key, or visitors if the main door is opened during an intercom video call for them.

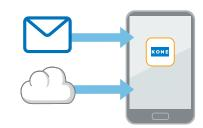
Onboarding



Activate your account and install KONE Flow.

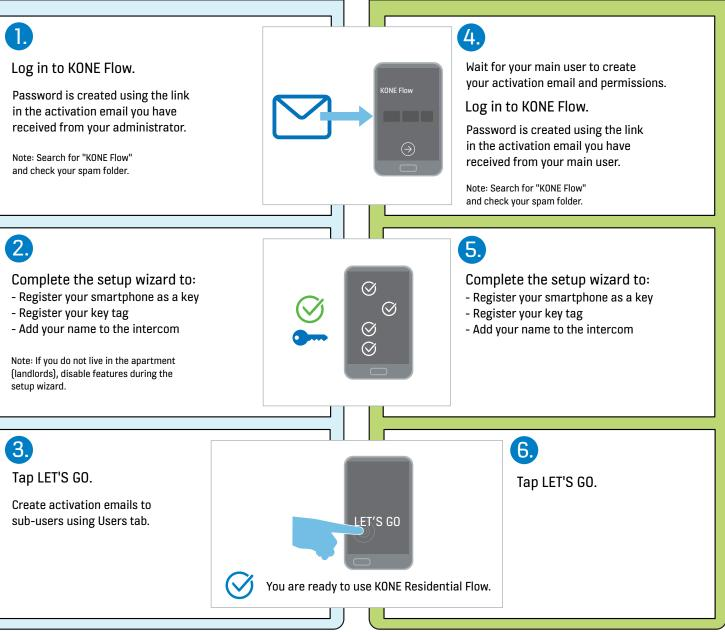
The link to activate your account is in the email you have received from your administrator.

Note: Search for "KONE Flow" and check your spam folder.



Sub-user

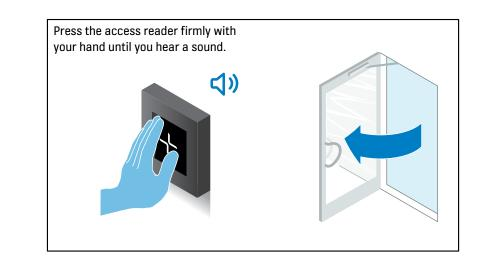
Main user



Open door with smartphone

Make sure that:

- Your smartphone has a valid smartphone key
- Your smartphone has Bluetooth on
- Your smartphone is with you



Receive video call from intercom



The elevator picks you up.